

# Landscape Tour: Garden Rooms Edge a Lawn in New Jersey

Built and planted forms combine to create relaxing suburban backyard oasis

Becky Harris  Houzz Contributor. Hi There! I currently live in a 1920s cottage in Atlanta More »				Follow
Houzz Con	tributor. Hi There! I cur	rently live in a 1	920s cottage in Atlanta N	lore »
Comment	Bookmark 1	Like	Email Embed	

Click "Embed" to display an article on your own website or blog.

while back we took a peek at the groovy lounge-like basement where this bachelor homeowner entertains during winter weather; now that it's spring, we'll take a look at where he entertains outdoors. With help from architect John Conroy of Princeton Design Collaborative he has transformed his backyard into a multi-purpose space with storage, defined outdoor rooms, circulation and an edible garden, where architecture and planted form mix in harmony. Please join us for a stroll through this shady suburban oasis.

### Yard at a Glance

Who lives here: A bachelor who loves working on his home

Location: Lawrenceville, New Jersey

Size: Approximately 1/8 acre



"Often people want to cut everything down and start over, but we liked the scale of the trees and nestled the outdoor rooms into the existing landscape," Conroy says. Only one tree was removed for the project, the rest provide so much shade that the homeowner rarely turns on the air conditioning during the summer. "The trees also serve as a ceiling for the entire backyard," he says.



## What are you working on?



Boring family room in open concept - We have been in our house for almost a year now.... 15 comments



Need help to find the right granite! - Im having new kitchen cabinet put in. Trying o... 9 comments

## See all Design Dilemmas »

## **News From Our Partners**

Design Field Trip: La Brea Avenue, Los Angeles

How to Build a Planter Bench

REALSIMPLE 5 Painting Tips You Really Need to Know

#### Latest Ideabooks



Houzz Tour: See a Maine House With a \$240 Annual **Energy Bill** 

Full Story »



Guest Picks: 20 Decor Pieces to Pull a Room Together

Full Story »



Dream Spaces: Trash Becomes Treasure in a Massive Seattle Garage

Full Story »


5/19/2013 10:27 AM

The main part of a yard is a grass rectangle with a lovely transitional brick and hosta border, with garden rooms are tucked around it. A potage for growing vegetables and other edibles is at the far end. Closest to the house are and dining and lounging spaces on the terrace, which are good spots for guests to gather near the bar and food before splintering off into smaller groups around the yard.



A long arbor serves as a hallway, connecting the front yard to the back with architecture and a gravel path. From the front, he structure gives guests a hint of the surprises they'll find in the backyard and leads them right back there without having to go through the house. Out back, it and creates an architectural boundary at the back of the property.

The gravel is a mix of half-inch pieces and fines (crushed stone). The fines compact the path for walking and the combination of the two stays put and don't migrate onto the lawn. The stones to the right came from a friend's parents who were getting rid of them; they help define the path's edge.



A bench provides a views back to the house and a shady spot for contemplation or a private conversation.



Raw Materials Revealed: **Drywall Basics** 

Full Story »



**Double-Duty Function and** Singular Style for a California Nurserv

Full Story »



My Houzz: DIY Efforts Transform a South Philly Row

Full Story »



Guest Picks: An Arsenal of **Tools for Healthy Eating** 

Full Story »



Kitchen of the Week: Into the Blue in Melbourne

Full Story »



Unravel the Mystery of Black

Full Story »



Ultimate Vacation: 8 Incredible Rentable Homes Around the World

Full Story »

5/19/2013 10:27 AM




The arbor has a contemporary look thanks to its crisp structure crafted of cedar, copper plumbing pieces and stainless steel screws. "We bought everything we needed at Home Depot," Conroy says.



Sweet Autumn clemetis and male kiwi soften the structure. "Male kiwi does not produce fruit and its leaves provide colors from green to pink to white," Conroy says.

3 of 7 5/19/2013 10:27 AM

Built work and planted form combine: They planned the arbor around a large existing Japanese maple.




Conroy tucked a contemporary storage pavilion in a far corner of the yard to house the lawn mower and other landscaping supplies. The shed is visible from the house; and adjacent to the arbor. Its form provides a sculptural element and its cedar siding, metal roof and accents and copper plumbing provide continuity with the arbor through materials.



Shadows play with this

4 of 7 5/19/2013 10:27 AM



modern interpretation of a bay window. The windows on the structure are all reused architectural samples.



The homeowner's parents were confused when he asked if they liked the obelisk he took from their yard, as they had never owned an obelisk. "My client is a very handy guy," Conroy says. He took apart a dilapidated redwood picnic bench from his parents' home, re-milled it and transformed it into another sculptural element that balances the shed with its height.



5 of 7 5/19/2013 10:27 AM





On the lounging terrace, Chandigarh the cat demonstrates how easy backyard life is.



This wide view will help you understand how the pieces fit together. The master plan was put in place over several years, one piece at a time.

The homeowner's next two projects are the exterior of the house and the front yard, so stay tuned.

More: See this home's stunning new basement lounge

More in Landscape Design »

5/19/2013 10:27 AM



How to Turn a Side Yard Into a Glorious Garden Room »



How Low Can Hedges Go? Discover Unusual Garden Borders »



5 Essential Considerations for a Landscape Design Project »



6 Driveway Looks Take Landscapes Along for the Ride »

# Comments



Ideabook published on May 19, 2013.

7 of 7